Issue No 175

**Newsletter of the South Auckland Woodturners Guild** 

April 2009

## In this issue:

Coming Events 2 Aoraki Course notice 2 2 Editorial Our special people ... 3 Fishy's Day demos 4 Club night action 5 AGM Notice & vote form 6 Sponsors' page 7

### **SAWG COMMITTEE**

#### **President**

Dick Veitch 298 5775

**Vice President** 

Bob Yandell 537 3815

**Past President** 

Michael Bernard 09 425 6782

Secretary

Tom Pearson 575 4994 **Treasurer** 299 5110

David Jones 630 2091

**Editor** 

Mike Clausen 525 3586

Members:

Mac Duane, Cathy Langley Terry Meekan, Terry Scott, Gordon Pembridge, Les Sivewright, John Whitmore, Don Wood,

Webmaster

Rex Haslip 267 3548

## **Club Meetings:**

Wed nights - 7.00 pm (Doors open - 5.00 pm)

#### **Club Rooms:**

Papatoetoe Community Centre, Tavern Lane, Papatoetoe, South Auckland, NZ

#### Contact us:

Website: www.sawg.org.nz

Secretary - Correspondence: 12 Kirkmay Place, Kohimarama, Auckland tom.pearson@xtra.co.nz

Newsletter contributions: cheers@slingshot.co.nz

# Fishy's Open Day



The new, relocated SAWG clubroom on Saturday 31 Feb was the venue for a happy turnout of 96 from Whangarei to Hamilton. They rummaged through the Turning Tools and

Treeworkx trade stalls, an Instant Gallery, a very successful Silent Auction, caught up on news and old friends and enjoyed demos from Robbie Graham and

Shane Hewitt.

Proceeds from the auction will be used to subsidise all entry fees to the Richard Raffan demo on 24 October at the club. Everyone seemed very pleased with their sales and purchases at the end of the day and are looking forward to next year's event.

(See p.4 for more about the demos)

Report: Dick Veitch Photos: Ross Johnson









# Club calendar

# 1st/2nd Term 2009

All the activities listed here are in our clubrooms in the Papatoetoe Stadium Community Centre, Tavern Lane, Papatoetoe.

On our regular Wednesday evenings, the official meeting starts at 7.00pm. For those wishing to make use of the machinery, do some shopping, check out our library, get a little extra advice, or just socialise, the doors open at 5pm.

We have a Table Prize for each term. This is your work on display - lessons learned (half-finished, flawed, or failed) to the best you can do, brought to the 'show-and-tell' table each meeting.

Sat 4 Apr Wed 8 Apr Graeme Priddle demo 9am -4pm

**END OF TERM** - Judging of Term project. Judging Life Members'

**Award** - bring your entries. **Demo:** Martin Herbert, Treescape

Trees and wood - trees, the oldest
living organism, pruning, pests and
diseases, how wood is formed, how it

protects itself.

Wed 29 Apr FIRST NIGHT OF TERM 2

**Term Project: Lidded Boxes** 

-Terry Scott

Wed 6 May Rings in Bowls - Peter Williams

Sat 9 May Working Bee - 8.30am - 10.30am

Ornamental Turning - from 11am

Wed 13 May ANNUAL GENERAL MEETING

**Demo:** Liming - Rex Haslip Come along and have your say.

Bring a plate for supper afterwards.

Wed 20 May Christmas Crackers - Bob Yandell

Wed 27 May Carving - Graeme Mackay
Wed 03 Jun Hands-on - Term project

Wed 10 Jun (To be confirmed)

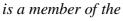
**Sat 13 Jun Working Bee -** 8.30am - 10.30am

 $\textbf{Ornamental Turning -} \ from \ 11 am \\$ 

Other dates yet to be confirmed.



The South Auckland Woodturners Guild



National Association of Woodworkers NZ Inc and the

**American Association of Woodturners** 

# **Coming events**

### **YEAR 2009**

#### 9 to 13 April

# Woodcraft at the Royal Easter Show

Woodturning, carving, pictures in wood in the Art Hall. Exhibition, competition, work for sale.

### 25th - 27th April (Saturday - Monday) 'You Turn 2009'

To be held at the Horsham Show Grounds, Wimmera District, Victoria, Australia.

#### 1st to 3rd May

**'Waiora Turn Inn'.** Otago Woodturners Guild Inc. Otago Woodturners turning weekend at Waiora Scout Camp at Whare Flat, Dunedin.

**13 May SAWG AGM** - See page 6 for voting.

#### July 25 NAW AGM, Hastings

#### 11 to 13 September

National Woodskills Festival, Kawerau

5 to 13 September

Franklin Arts Festival - note new date

## Sep 25 - 27 SAWG Participation 2009

#### 30th October to 1st November

'Spin Around' - Waitaki Woodworkers.

To be held at the Clubrooms, Oamaru Racecourse

For more details on these and other events, nationwide and overseas, check out the latest update on:

www.naw.org.nz/whatson.htm



# Editor's Corner

Hí, Everyone

Regrettably, Bob Yandell has retired from his recent appointment as Editor because of other commitments and so I'm back as a locum.

Fortunately, we have a new Editor, Chris White, in line who will be officially taking over with the June issue. Look for him to make his own mark on the publication.

Another innovation is the recruitment (conscription) of reporters - on a rostered basis - and a dedicated photographer or two. Hitherto unknown talents are now emerging. Look for their names on each activity report. Meantime, 'take care, out there - and don't forget to rub the bevel!

Cheers,

Míke Clausen

# In recognition of ... some of our very special people



"The Gang of Five"
From left:
Terry Scott
Mac Duane
Dick Veitch
Cathy Langley
Les Sivewright

Among all the SAWG members who gladly contribute to the Guild's activities, there are some to whom we owe a special vote of thanks. This dedicated group have been the driving force behind the management, growth and development of the club to its outstanding position today. They have led by example, generously contributing large amounts of their time, energies and considerable collective talent, planning, negotiating, and encouraging, with tons of 'hands-on' involvement in every aspect of the club's operation. They have skilfully drawn on the expertise, practical assistance and talents of an ever-increasing club membership and encouraged us to participate in all the practical aspects of running the club, from sweeping the floors to enrolling in nationally recognised woodturning courses - which they have also been instrumental in formulating.

Due in large part to their efforts, the club has just moved into new premises, the finances are healthy and the future looks promising. They would be the first to acknowledge the goodwill and support they have had from others but let's all recognise the significant part they've played in what we have all achieved. **Thank you, guys!** 

# Terry Scott reports -

I took the liberty of sending Mike Hunter, from Hunter Tools, one of the bowls from *Participation*, made from Rimu by John Whitmore, as a thank-you for sending down the two Hunter tools as sponsorship raffles. Looks like he is one happy chappy. His email says:

"Last night I took the Participation 2008 bowl to the Minnesota Woodturning Association monthly meeting. This bowl was admired by all who picked it up. Nice detail on the foot. A picture was taken and is attached. Left to right in the picture ... Larry McPeck, Minnesota Woodturning Association, Board Member; Mary Lacer, American Association of Woodturners, Executive Director; Mike Hunter, Minnesota Woodturning Association, Secretary".



# Down memory lane ...

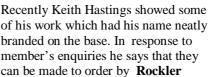


Ian Fish recently went on a day trip with SAWG Club members up to the far North, with stops at the Matakohe Kauri Museum and the Ancient Kauri Kingdom at Awanui. On visiting the Kauri Museum shop he was surprised to find this piece on sale which he had sold to them some time ago.

Terry Scott captured the re-union. "Don't tell anyone, but it was six years ago and still hasn't sold. Not much profit in this one!" he said, as he gleefully sent in the photo.

"Don't worry, I'll get one back on him later!" Ian responded. Watch this space ...

# BRANDING IRON LABELS





Woodworking and Hardware in the USA. They are not cheap at today's currency exchange rates but it's worth visiting their website to check out their full range and prices. - www.rockler.com.

Keith is making further enquiries to see if they can be made locally. His address: norman@ihug.co.nz

# SAWG AGM - Wed 13 May

Guild rules require that all nominations for committee positions must reach the Secretary 14 days prior to the Annual General Meeting, i.e. by 29 April.

Nomination forms are available from the Secretary or on page 6.

# Fishy's Open Day - continued from the front cover

# Steep learning curves...



Robbie Graham showed how to make his decorated multi-centre triple bowl, a complex task involving precision in planning and execution. Not for the faint-hearted! A few steps are shown here.















Shane Hewitt showed ways of adding decorative open tops to hollow forms with considerations of proportion and décor finish. Another concept showed how to salvage a ring from the blank's base to add to the top of the hollow form, again offering different design possibilities.



















Well caught, behind!

# Club night action -Hands On & Demos

# Wed 4th March **'HANDS ON' NIGHT - SPHERES**

By 6pm several keen members were already experimenting making spheres assisted by a good-natured group of on-lookers. A variety of approaches to the task was noted, Bruce "Bahat" was using a bowl gouge, Warwick a skew, Robert used



his bowl gouge as a scraper and later in the evening Dick used his roughing gouge to complete his project. Lathe speeds ranged from quite slow to really fast. All this just makes the point that there are several pathways to achieving our woodturning goals.

Terry Bennett suggested during the planning stage making a simple template to fit the intended size of the sphere. Others used their jam chuck to detect high and low spots on their developing spheres.

By the end of the evening most lathes were in use turning spheres for the Club's knock-out bars. Thanks to Terry Scott who had previously demonstrated sphere making at the club. I think most who have now given it a go would agree that it wasn't as hard to do as it had first appeared.

Report: Lindsay Amies Photos: Ross Johnson

# Wed 11th March **DEMO DEBUT**

# - Lindsay Amies

An enjoyable evening was spent watching our demonstrator, Lindsay, as he ably transformed an ordinary branch of Pohutukawa into a useful set of book ends (or credit-card holder), according to the size of the finished article.

First he turned the branch into a cylinder with a spigot at one end. He then remounted the cylinder in the lathe by using a chuck and tapered and rounded the item until the shape was to his liking.

With the use of a hot-wire, embellishments were added. All that remained to be done was part off the item, cut it in half and square up the face and base with a sanding disc.

He then went on to make a garden 'Dibble' out of an ordinary piece of branch wood. It is essential when turning wood with bark attached to wear a good face-helmet or goggles as bark is inclined to fly about.

Lindsay has had only three years experience, but one would not think so as he displayed good skills, and his sense of humour was very much appreciated.





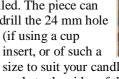


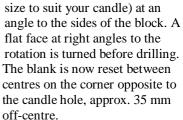
Report: Stan Aldridge

# Wed 18th March **MULTI-CENTRE TURNING** - Dick Veitch

Project tonight - an off-centre candlestick. In order to hold the block on an offset to drill the candlestick hole a chuck bite was turned at the headstock end, the tailstock holding the blank where the hole is to be drilled. The piece can now be held in a chuck to drill the 24 mm hole







The middle to bottom portion of the piece can now be turned leaving the very bottom until later. Do not turn this



leg too thin (min 15-20 mm) as it will bend when turning on the other centres. Roughing gouge and skew were used to gain the shape. Even experts have some dig ins!! Cut a hardwood plug to fit the candle hole and mount the centre of the plug in the tailstock and the original centre of the square base in the headstock. Cut away excess wood with roughing gouge and

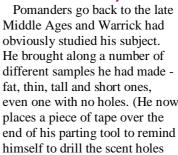


skew, watching the shadow to achieve the rounded top of the candlestick. and finish the beads to your design. The base can now be finished and parted off at right angles to the top candle holder axis.

A challenging project and a very pleasing shape. Report: Bill Alden Photos: Ross Johnson

# Wed 25th March A POMANDER

- Warwick Day





before parting off.) A simple jig fits in his tool rest to line up his desired hole sequence. Branch wood is his choice for its grain and character and he drills out the pith to replace it with a plug of contrasting wood. His tools include homemade sandpaper with roading aggregate glued to cardboard and, for hollowing, specially blunted Forstner bits for burning out the waste. Unique, spectacular, but not terribly efficient!

A very entertaining show, made even better by Warrick's dry wit and impressive competence with the skew and gouge.

Report: Len Bacon Photos: Ross Johnson

# SOUTH AUCKLAND WOODTURNERS GUILD INC NOTICE OF ANNUAL GENERAL MEETING

7 pm Wednesday 13<sup>th</sup> May 2009

# **ORDER OF BUSINESS**

- 1. Apologies
- 2. Minutes of the Annual General Meeting of 14<sup>th</sup> May 2008
- 3. Matters Arising
- 4. President's Report
- 5. Treasurer's Report
- 6. Amendment to Constitution Notice of Motion:

"That a fourth signatory be appointed as 'nominated committee member' to sign cheques jointly with any one of President, Secretary or Treasurer."

### ELECTION of OFFICE BEARERS for 2009 – 2010

- 1. Election of Scrutineers
- 2. Voting

#### GENERAL BUSINESS

Please bring a plate for a light supper to be served at the conclusion of the meeting. Tom Pearson, Secretary 11 February, 2009

# South Auckland Woodturners Guild Inc ANNUAL GENERAL MEETING 2009 NOMINATION FORM

I wish to nominate		for the position of
	(Tick the appropriate office-bearing position)	

President	Vice President	Secretary	
Treasurer	Committee Memb	oer Magazine Editor	

Noi	minee's Signatur	е		<u> </u>			
Pro	poser's Signatur	re	Second	er's Si	ignature		
Dat	<b>e</b> (N.B All		ns must be received by the Se	cretar	y by Wed 29 April 2009)	)	

# Sponsors' page

We value the support of our Sponsors. Please use their services whenever possible.

# **TIMBER**

#### **WOODTURNING BLANKS, SLABS & PLANKS**

- GOOD SELECTION TO CHOOSE FROM -
- RECUTTING AND MACHINING SERVICE -

PHONE OR FAX 09 238 6197

# JIM DOWNS

15 COULSTON RD, R.D.2, PUKEKOHE EAST



Motor Technologies Limited Variable Speed Drives

Phone 09 917 1570 Fax 09 917 1573



Suppliers of Abranet and Klingspor abrasives sandpapers, discs and belts.

 Richard Lawton -Ph: (09) 575 7681

# GP SAWDOCTORS LTD

#### Alan Gater & Natalya Gater

21 Andromeda Crescent, East Tamaki, Auckland, New Zealand T: 09 274 1700 F: 09 529 9081 E: sales@ gpsaws.co.nz





Ph: (09) 2717 234 Fax: (09) 2717 237 Unit D/38 Highbrook Dr, East Tamaki 1701

PO BOX 276079 Manukau City

www.machineryhouse.co.nz email: info@machineryhouse.co.n





Razor-sharp, long-lasting edges for turners www.hunterwoodturningtool.com



All products available from the Wattyl Trade Depot 15 Jack Conway Ave, Manukau. Phone: Jason - (09) 263 6848. Special rates for SAWG members.



#### Kris Keeman

Sales Director
Tool & Industrial Supplies Ltd

Mob: (027) 226 966 Ph: (09) 272 9191 Fax: (09) 272 9196

Website: www.toolandindustrial.co.nz Email: kriskeeman@yahoo.co.nz Unit 17/18
19 Ormiston Road
P.O. Box 64440
Botany Town Centre
Botany Downs
South Auckland
Auckland

# Turning Tools Ltd





#### Ian & Pauline Fish

18c Roseberry Ave Birkenhead, Auckland NEW ZEALAND 0626 Ph:09 418 1312 Mob:027 284 8815

Email: ipfish@xtra.co.nz



#### **Richard Lawton**

Phone: (09) 575 9849 Fax (09) 575 9365

www.naturaloils.co.nz

Suppliers of the following woodcraft products:

ORGANOIL - Natural Oils Timber Finishes
OSMO - Wood Finishes from Germany
LIBERON - Oils Waxes and Dyes
TUNG OIL - Pure unmodified raw Tung Oil
SUNDRY - Shellacs, Shellac Reducer, Citrus Thinners
KLINGSPOR - Abrasives from Germany



CARBA-TEC NEW ZEALAND LIMITED

#### **Grant Oxenbridge**

110 Harris Road, East Tamaki PO Box 259 126, Greenmount, Auckland Phone (09) 274 9454 Fax (09) 274 9455 Ph 0800 444 329 (orders only)

Email grant@carbatec.co.nz Website www.carbatec.co.nz



# Mini Lathes - FREE Loans

The Club has a few mini lathes available for use by members, at no cost, in their home workshops, club events or in the clubrooms.



They come ready to go (just plug & play) complete with a Nova chuck and a set of tools.

Usually they are available for two weeks, but depending on demand, extra time can be arranged.

Turning blanks and a variety of finishing materials are available for purchase at the club shop.

- Enquiries to Mac Duane, Tom Pearson

Available as Milled Timber, Slabs or Wood Turning Blocks Rimu, Black Maire, Miro, Rewarewa, Tawa, Kahikatea, Rata & Macrocarpa

# Ross & Heather Vivian VIVIAN INDIGENOUS TIMBER

P.O. Box 7, Stratford, Taranaki Ph/Fax (06) 765 5219 Email: h.rvivian@xtra.co.nz

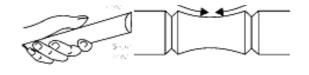
Owners of one of the first areas of native bush registered with a Sustainable Forest Management Plan in N.Z.

# A BEGINNERS GUIDE TO WOODTURNING

Original artwork and text by George Flavell

Now in its sixth edition with 58 pages of clear line drawings and text specifically aimed at the learner turner. Safety, tools, wood gathering, spindle work, bowls, hollow forms, and more.

Just \$20.00, sent to the Guild Secretary (more if you live further than a local postage stamp away).





If undelivered, please return to: 4/4 William Ave, Greenlane, Auckland, New Zealand 1061

Place Stamp Here