

AGM - 30 May

The evening started with our normal meeting, there were a number of items on the show and tell table and general business was dealt with followed by the raffle.

One of the highlights of the evening was a speechless Terry Scott when he was presented with the Golden Chisel Award for outstanding service to the South Auckland Woodturners Guild. There had been much planning and scheming from a number of committee members to get Michele his wife along to see the presentation, without the Terry's knowledge. Well done to all those involved.

The AGM concluded with a supper, which we all enjoyed, thanks to all those that made plates, whether they were the turners or their supportive partners behind the scenes.



Mac Duane presents Terry Scott with the Golden Chisel









Top Left: Bob Yandell (Past President) and Robert Smith (Secretary)

Bottom Left : Bruce Wood (President) - very serious work.

Above: Roger Pye, Tom Pearson, Graham Goodwin and Bruce Wiseman get set for Show and Tell

WOODTURNING NEW ZEALAND INTERNATIONAL SYMPOSIUM

Remember to save the 4th-7th October 2012. The event will be held at Wesley College, Paerata (23km south of Auckland Central)

Accommodation at Wesley College will enable all participants to become fully involved in this event and see an international selection of turners without travelling halfway around the world.

For more information (as it becomes available) see our website

http://www.sawg.org.nz/wordpress/symposium/

Profiles of each demonstrator can be viewed on the website, and/or see the latest issue of Creative Wood.

In this Issue

Calendar	2
Shavings	3
Felting	4
Chainsaw Maintenance	5
Hands On Night	6

SAWG Committee

President	
Bruce Wood	626 3840
Vice President	
Darryl Pointon	294 7734
Past President	
Bob Yandell	537 3815
Secretary	
Robert Smith	536 4243
Treasurer	
David Jones	299 5110
Editor	
Ian Connelly	296 1312
Members	
Lindsay Amies	537 1597
Mac Duane	299 6286
Cathy Langley	630 3091
Terry Scott	297 7051
Les Sivewright	534 7943
Dick Veitch	298 5775

Webmaster

Club Meetings: Wednesday Nights 7:00pm (Doors open 5:00pm)

Michele Pointon 294 7736

Club Rooms:

Papatoetoe Community Centre, Tavern Lane, Papatoetoe, Auckland, New Zealand

Website:

http://www.sawg.org.nz

Correspondence

Robert Smith 21 Omana Heights Drive

Maraetai Auckland 2018

rasmith@ihug.co.nz

Newsletter contributions

editor@sawg.org.nz

Credits this month

Mac Duane Terry Scott Robert Smith **Bob Yandell**

Photography: Ross Johnson



South Auckland Woodturners Guild is a member of the

National Association of Woodworkers NZ Inc.

and the

American Association of Woodturners



Our meetings are held Wednesday evening in our clubrooms in the Papatoetoe Stadium Community Centre, Tavern Lane, Papatoetoe (see www.sawg.org.nz for directions). The official meeting starts at 7:00pm.

For those wishing to make use of the machinery, do some shopping, check out the library, get some advice, or just socialise the doors open at 5:00pm.

Meetings include General Business, Show & Tell, Reports on Club Events and the demo or activity listed below.

Futher information and the most up-to-date calendar can be found on our website at http://www.sawg.org.nz

Club Meeting Programme

Jun 6th	Back to Basics - Lyndsay Amies
Jun 13th	Off Centre Wig Stands - Bruce Wood
Jun 20th	Slide show of trip to USA - Dick Veitch
Jun 27th	End of Term - Life Members Award - Demo TBA

July 4th/11th No meeting but clubrooms open at 5pm, come in and turn, chat, have a coffee or tea.

Upcoming Events

13-15 Jul Manawatu Woodworkers Guild

31 Aug-9 Sep Franklin Woodturners

14-16 Sep Timaru Woodturners Club 25th Year Celebrations

4-7 Oct SAWG Symposium

26-28 Oct Waitaki Woodturners "Spin Around" Oamaru

Regularly Updated Calendars of Events can always be viewed at www.sawg.org.nz and www.naw.org.nz (including entry forms)

Macs Maxim

Think bigger than ever before!




- Mac Duane



AWGB Magazine Cover

After the Dick and Terry show hit the UK last year a couple of their works were selected to go on the road for a touring exhibition. Dick Veitch's tubes have now also appeared on the cover of Revolutions (the UK equivalent of our Creative Wood) Well done Dick.






HER Magazine

Looks like at least two woodturners would have purchased her magazine this month.







Chainsaw Maintenance

After the demo on chainsaw maintenance, one of our members decided to clean his chainsaw, all was going great until he found a surplus screw on the bench. The member would like to report that the service from Stihl Botany was excellent even when they were very busy on Saturday morning. He went home with a clean and completely assembled chainsaw and a new pair of chaps.

Library

Please remember to return your borrowed books and DVDs to allow other members to get the benefit of this resource. The expectation is all borrowings are written in the book and it is returned after two weeks.

Mini Lathes- FREE Loans

The Club has mini lathes available for use by members, at no cost, in their home workshops, club events or in the clubrooms.

They come ready to go (just plug & play) complete with a Nova chuck and a set of tools. Usually they are available for two weeks, but depending on demand, extra time can be arranged. Turning blanks and a variety of finishing materials are available for purchase at the club shop.

Enquiries to Mac Duane, Tom Pearson or a Committee member.

Club Night Action

Wednesday 9 May

Felting - Alison Smith

As a change from having wood shavings flying we had strands of Merino wool and silk when Alison Smith came and demonstrated the craft of Wet Felting.

Felting is a very old craft. It was used to make clothing, shoes, tents, and bags. The process involves using fibres that can felt such as wool, alpaca, mohair, all of which have fibres that have hooks that when rubbed together will catch on to each other. These hooks can also catch other fibres that have no hooks, giving an unlimited variety of options when making a felted fabric.

Different fibres are used for different types of fabrics. Coarse wool can be made into carpets etc. and fine wool into lighter fabrics, superfine wool into fine fabrics such as suiting. To get good soft felting it requires laying the fibre out finely, then soaping and wetting it to open the fibres so that the hooks can catch together when it is rubbed. Then the item is rolled and fulled by dropping and rubbing. A good felt should be







firm and will shrink about 40%.

Another type of felting is when wool is incorporated with a fabric that is breathable. The same process is used where the layout fibre is put onto a fabric, this is called Nuno Felting.

Alison demonstrated Nuno felting by making a scarf and then showed us how to make a small seamless moulded bag.

She also had a range of products she had made on display

Felters and woodturners can complement each other in a family. There are items that combine both skills such as Jewellery, pin cushions, buttons, scroll ends and various forms of embellishment. A woodturner can provide a felter with useful items such as display stands and head moulds.





Page 4 http://www.sawg.org.nz Turning Talk - June 2012

Club Night Action

Wednesday 16 May

Chainsaw Maintenance - Jason Steen

This was Jason's second visit and as many missed the previous demo in 2011 it was a chance to see a knowledgeable and very good instructor show us what we must do to get the best out of our chainsaw.

Jason walked us through the checking and dismantling process. He commenced by telling us of the importance of airflow across the motor as this is the only means of cooling the engine. The major issue seen with two-stroke engines is overheating and this can be due to running them at partial throttle or having an obstructed cooling system. The engine speed must be kept up so the vanes on the impeller can draw the air across the motor. Always run at full speed.

The speed of the saw will also drop with too much load. You should not have to push the saw, let it cut. A blunt chain will increase the load and lead to a shorter life for the saw. The clutch is a centrifugal clutch and if running slow you are actually slipping the clutch.

The following are the key points I picked up:

- Check the mountings are sound not broken or incorrectly secured.
- Before starting check the chain break is operational.
- Airways and engine vanes must be clean to allow cooling.
- Always run at full throttle.
- Wash air filters DO NOT USE AIR as it will damage the filter.
- Always fill the chain oil each time you fuel the saw.
- Use quality chain oil as it must stick to the chain and bar after it has turned around the end of the bar. A cheap oil will fly off with the centrifugal force.
- Fuel should be dumped after 6 weeks.

Jason told us how corrosive palm trees are and that you must clean up straight after cutting as the sap will eat away at the metal components of the saw.

It was such a detailed and enthralling demo that it is impossible to do it justice but needless to say cleaning your saw after use is as important as having the right protective equipment and a safe work area. The above are a few pointers but if in doubt go and see Jason at Stihl Botany Junction.

Report by Bob Yandell









Club Night Action

23 May

Hands on Night



WOODTURNING BLANKS, SLABS & PLANKS

- GOOD SELECTION TO CHOOSE FROM -
- RECUTTING AND MACHINING SERVICE -

PHONE OR FAX 09 238 6197

IIM DOWNS

15 COULSTON RD, R.D.2, PUKEKOHE EAST



All products available from the Wattyl Trade Depots. Manukau, 15 Jack Conway Ave. Phone: Jason 263 6848 Takanini, 349 Great South Rd. Phone: Taunei 299 2137

Special rates for SAWG members



Suppliers of Abranet and Klingspor abrasives sandpapers, discs and belts.

- Richard Lawton -

Ph: (09) 575 7681




GP SAWDOCTORS LTD

Alan Gater & Natalya Gater

21 Andromeda Cresent, East Tamaki, Auckland, New Zealand T: 09 274 1700 F: 09 529 9081 E: sales@gpsaws.co.nz









Suppliers of the following woodcraft products: ORGANOIL - Natural Oils Timber Finishes OSMO - Wood Finishes from Germany LIBERON - Oils Waxes and Dyes TUNG OIL - Pure unmodified raw Tung Oil SUNDRY - Shellacs, Shellac Reducer, Citrus Thinners KLINGSPOR - Abrasives from Germany Richard Lawton

Phone: (09) 575 9849 Fax (09) 575 9365 www.naturaloils.co.nz





Available as Milled Timber, Slabs or Wood Turning Blocks Rimu, Black Maire, Miro, Rewarewa, Tawa, Kahikatea, Rata & Macrocarpa

Ross & Heather Vivian VIVIAN INDIGENOUS TIMBER

P.O. Box 7, Stratford, Taranaki Ph/Fax (06) 765 5219 Email: h.rvivian@xtra.co.nz

Owners of one of the first areas of native bush registered with a Sustainable Forest Management Plan in N.Z.

CEG-BROOK

ELECTRIC MOTORS

VARIABLE SPEED DRIVES

Motor Technologies Ltd Trading as: CEG-BROOK Postal: PO Box 204 198, Highbrook, Auckland 2161 Physical: 63 Allens Road, East Tamaki, Auckland Phone # 09 274 5353







66 Murradoc Road Drysdale Victoria 3222





If undelivered, please return to: PO Box 98836 Manukau City Auckland 2241 Place Stamp Here

:....: